# South Central Long-Term Care RISE

Resiliency, Infrastructure, Support & Empowerment

# **Office Hours**

December 8, 2023







# AGENDA

- COVID-19, RSV and Influenza Data
- RSV Vaccination reminder
- Free RISE Resource Reminders
  - STARR program
  - ECRI Escape Rooms
  - IP Office Hours
  - IP Geek
  - ECHO
  - P2P Network
  - Fast Form



## SITUATIONAL AWARENESS SOUTH CENTRAL REGION

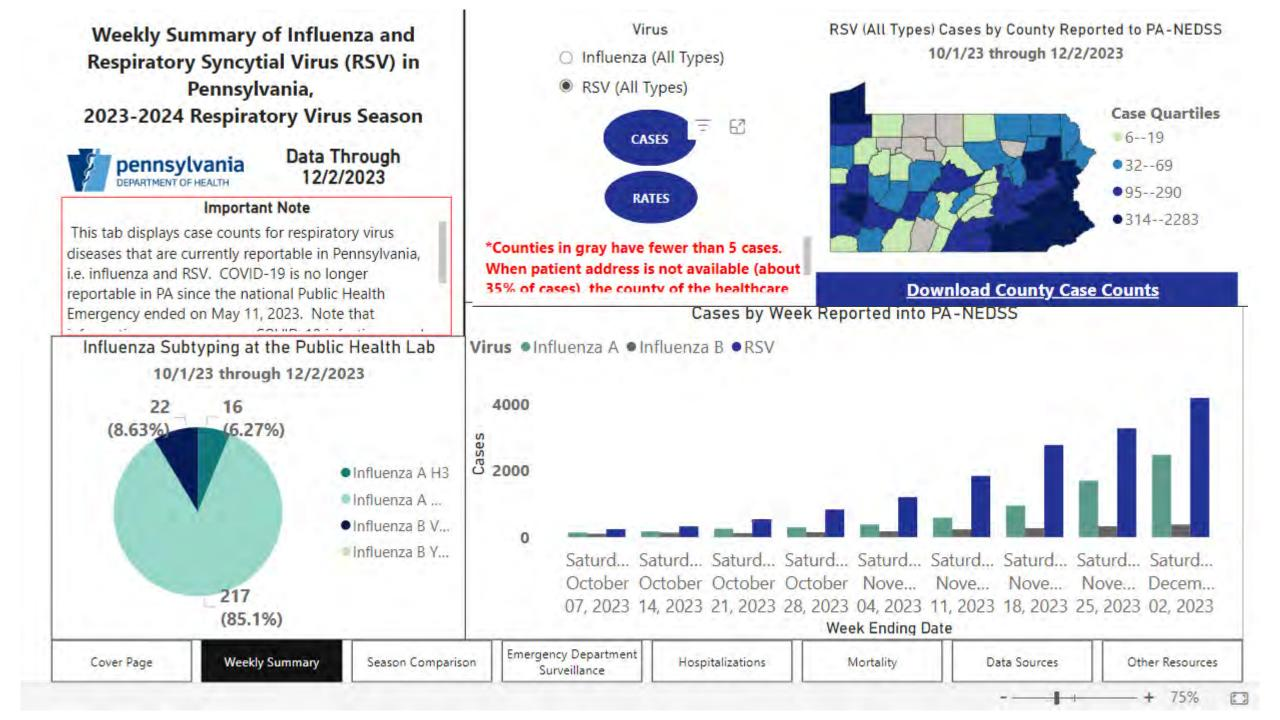
| LTC RISE Counties with Outbreaks |           |               |     |     |                 |           |
|----------------------------------|-----------|---------------|-----|-----|-----------------|-----------|
|                                  |           |               |     |     |                 |           |
|                                  |           | Percent of    |     |     |                 |           |
|                                  |           | Facilities in |     |     |                 | Outbreaks |
|                                  |           | County with   |     |     |                 | Previous  |
|                                  | Outbreaks | Outbreak      | PCH | SNF | Total in County | Week      |
| Bedford                          | 1         | 20%           | 3   | 2   | 5               | 0         |
| Blair                            | 6         | 23%           | 16  | 10  | 26              | 7         |
| Mifflin                          | 3         | 60%           | 2   | 3   | 5               | 2         |
| Huntingdon                       | 2         | 40%           | 2   | 3   | 5               | 1         |
| Fulton                           | 0         | 0%            | 1   | 1   | 2               | 0         |
| Juniata                          | 0         | 0%            | 5   | 3   | 8               | 0         |
| Perry                            | 1         | 25%           | 1   | 3   | 4               | 1         |
| Cumberland                       | 6         | 15%           | 24  | 17  | 41              | 8         |
| Franklin                         | 3         | 10%           | 20  | 9   | 29              | 4         |
| Adams                            | 3         | 18%           | 11  | 6   | 17              | 4         |
| Dauphin                          | 4         | 13%           | 22  | 9   | 31              | 2         |
| York                             | 2         | 4%            | 30  | 16  | 46              | 3         |
| Lebanon                          | 6         | 20%           | 19  | 11  | 30              | 6         |
| Total                            | 37        | 15%           | 156 | 93  | 249             | 38        |
|                                  |           |               |     |     |                 |           |
| Total Facilities (PCH and SNF)   |           |               |     | 249 |                 |           |

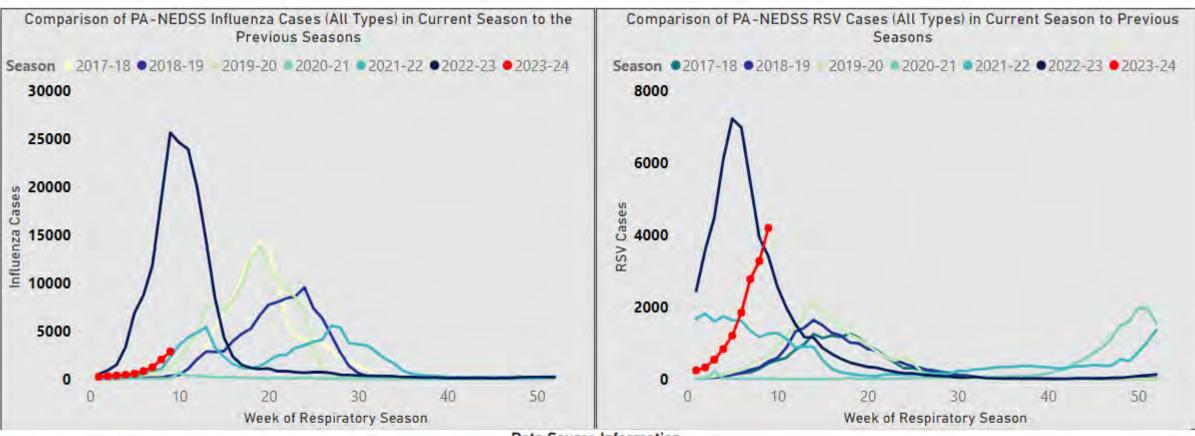
#### SOUTH CENTRAL REGION- COUNTY COVID NEW HOSPITAL

#### ADMISSION RATES ON 12/07/23: CDC DATA TRACKER

| COUNTY     | NEW HOSPITAL<br>ADMISSIONS PAST WEEK | RATE PER 100,000<br>POPULATION |
|------------|--------------------------------------|--------------------------------|
| ADAMS      | 23                                   | 2.8                            |
| BEDFORD    | 59                                   | 15.8                           |
| BLAIR      | 59                                   | 15.8                           |
| CUMBERLAND | 48                                   | 6.7                            |
| DAUPHIN    | 48                                   | 6.7                            |
| FRANKLIN   | 18                                   | 5.6                            |
| FULTON     | 18                                   | 5.6                            |
| HUNTINGDON | 11                                   | 9.5                            |
| JUNIATA    | 11                                   | 9.5                            |
| LEBANON    | 48                                   | 6.7                            |
| MIFFLIN    | 11                                   | 9.5                            |
| PERRY      | 48                                   | 6.7                            |
| YORK       | 23                                   | 2.8                            |

Last Updated 12/07/2023





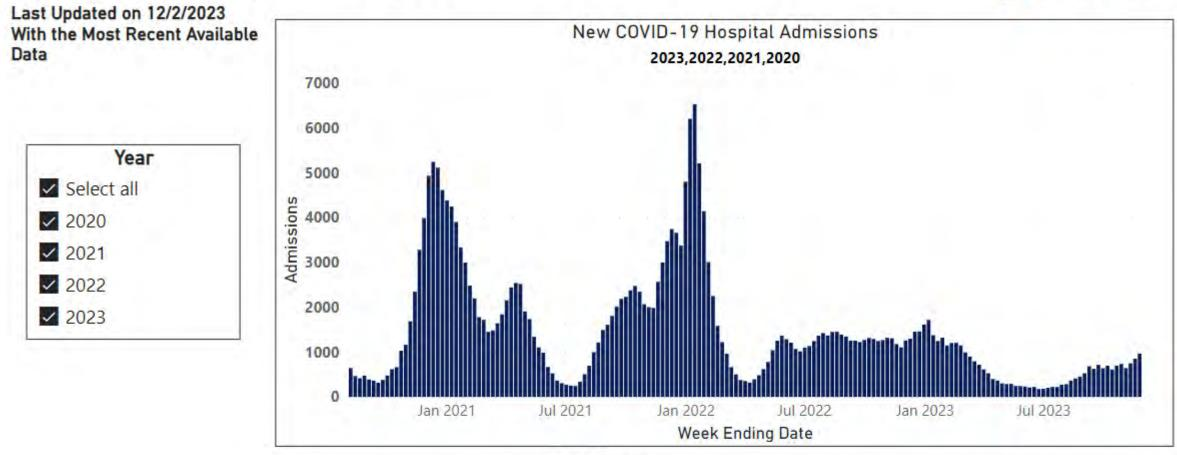
#### Data Source Information

Please note that the y-axis (number of cases) is different for each figure. Data provided for the figures are positive PCR/Antigen influenza (all types) and RSV (all types) tests reported to PA-NEDSS via ELR, manual entry, or aggregate reporting. Cases are aggregated by week of respiratory season. Week 1 of respiratory season is the first week of October, and the week 52 is the last week of September. For example, week 1 of the 2023-2024

| Cover Page | Weekly Summary | Season Comparison | Emergency Department<br>Surveillance | Hospitalizations | Mortality | Data Sources | Other Resources |
|------------|----------------|-------------------|--------------------------------------|------------------|-----------|--------------|-----------------|
|------------|----------------|-------------------|--------------------------------------|------------------|-----------|--------------|-----------------|

## **COVID-19 Hospitalizations**





Data Source

Data are from the COVID-19 hospitalizations reported to NHSN and are downloaded from CDC's COVID-19 Tracker. Data are current for the previous week and are updated by CDC on Thursdays. For more information on the methods or to download the data, see <u>CDC COVID Data</u> <u>Tracker: Trends by Geographic Area</u>.

## PA HAN 716-Issued 8/30/23

## RSV Vaccines Approved for Adults Aged 60 & Older

- FDA approved 2 new vaccines against RSV for adults 60 years & older at risk for severe RSV disease
- 1 dose of vaccine following shared decision making with provider
- Demonstrate moderate to high efficacy in preventing RSV-associated lower respiratory tract disease, potential to prevent substantial morbidity and mortality
- There were 6 cases of rare neurologic events-due to chance or associated with RSV vaccine-more data is pending
- Limited data on co-administration with influenza vaccine and no data for coadministration with covid-19 vaccine so caution advised if considering coadministration
- Vaccine info:
  - Arexvy (GSK): Single dose, 0.5mL IM, must be reconstituted
  - Abrysvo (Pfizer): Single dose, 0.5mL IM, must be constituted (prefilled syringe with diluent & vial adapter)

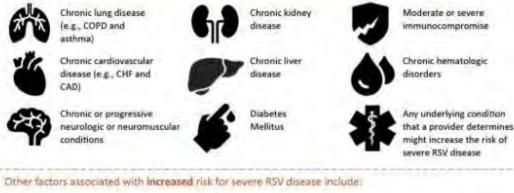
#### **Respiratory Syncytial Virus** Vaccination in PALTC: **Resources for Clinicians**

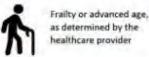
October 2, 2023

#### Shared Clinical Decision-Making (SCDM) **RSV Vaccination for** Adults 60 Years and Older


- Respiratory syncytial virus (RSV) is a cause of severe respiratory illness across the lifespan. Each year in the United States, RSV leads to approximately 60,000-160,000 hospitalizations and 6,000-10,000 deaths among adults 65 years and older.
- Adults 60 years of age and older now have the option to receive one dose of RSV vaccine based on a SCDM process between a patient and their health care provider.
- Consider multiple factors when discussing RSV vaccination with your patients. SCDM recommendations are optional and are informed by whether the patient has any risk factors for severe RSV disease; a patient's risk of exposure to RSV; a patient's preferences for RSV vaccination; and the clinical discretion of the health care provider.

#### Underlying medical conditions associated with increased risk for severe RSV disease include:





facility



Any underlying factor a provider determines might increase the risk of severe RSV disease

#### Other points to consider.

- Serious neurologic conditions, including Guillain-Barré syndrome (GBS), have been reported after RSV vaccination in clinical trials. However, it is unclear whether the vaccine caused these events.
- Persons with history of severe allergic reaction (e.g., anaphylaxis) to any component of RSV vaccine should not receive the vaccine.

Additional information

#### MMWR Report





CDC RSV Vaconie Information

https://www.cdc.gov/mmer/volumes/72/ https://www.cdc.gov/vaccnes/vpd/rsv/index.html wr/nm/7229a4.htm7s.cdumm/7229a4.v



## Emergency Management Upcoming Office Hours

December 15, 2023, from 11:00-12:00 Electrical Utilities by First Energy

Zoom Link is the same each offering:

https://haponlineorg.zoom.us/j/83111533055?pwd=eHM1UHlrNHlyREgydGZLaFRUOCtJdz09

## **Emergency Management 2024 Events**

### • Office Hours 2024

- <u>January</u>- Hazard Vulnerability Analysis
- <u>February</u>- County Emergency Management
- <u>March</u>- Continuity of Operations Planning
- <u>April</u>- Exercise Considerations
- <u>May</u>- National Weather Service
- <u>June</u>- Artificial Intelligence

## • Virtual Tabletop Exercises 2024

- February
- April
- June
- Conducted as "no notice" events. Scenario released at the start of the exercise



# Complete the STARR Ladder Program Earn \$200

3 Tracks:

- Dementia Care Track
- Infection Prevention Track
- QAPI Track NEW!!



**Register Here!** 

Provide select staff with an opportunity to become facility champions through participation in the STARR ladder program with goal to have facility recognition through assignment of a new role/title. Eligible staff include medication technicians, certified nursing assistants, maintenance staff, administrative staff and nurses.

3 STARR Phases:

- Online Component geared toward your chosen track (self-paced)
- In-Person workshop along with 2-3 virtual training sessions with subject matter experts
- In-Person training where STARR Participant co-leads the training, ongoing mentorship

Participants who complete the program earn a \$200 Mastercard gift card

To learn more email <u>RISEteam@pennstatehealth.psu.edu</u> or click the link to register!

## Long-Term Care RISE ECHO

This virtual series seeks to empower facility administration and staff to improve health outcomes for residents facing challenges related to age-friendly care. Join us **December 14th, 2023** for our next session: Hand Hygiene Register below!

## https://redcap.link/LTCRISE23-24





## Information Session on Tuesday, 12/12 at 10 am



Join us for an information session about ECRI's Escape Rooms and other Quality Improvement trainings!

Jean Harpel will be talking more in-depth and to answer questions about sessions and how they would best work for your staff.

We'll also be joined by **Tammy Lengel** from Stoneridge Towne Center, who will be talking a bit about how her staff has benefitted from ECRI trainings.

An invite was sent to your inbox! If you don't see it please email Katie klengyel@pennstateheath.psu.edu

### **Register Here!**

Term Care RISE



## Introducing "IP Talk" Office Hours

HAPevolve, in collaboration with Penn Medicine/Temple Health and Penn State Health LTC RISE programs, are excited to host monthly Infection Prevention (IP) Office Hours.

WHAT IP Talk is a VIRTUAL, Multiregional IP Office Hours session that will combine IP education with the sharing of best practices.

WHY IP Talk is a way to support IP resiliency and assist LTC IPs in building a network of peers. We are currently pursuing continuing education so it will also be a great way to earn credit!

|      | IP Talk will be held on the | FIRST Friday of each | Month from 12:30 - | 1:30 PM for 1 |
|------|-----------------------------|----------------------|--------------------|---------------|
| WHEN | hour. Tentative Schedule:   | October 6, 2023      | January 5, 2024    | April 5, 2024 |
|      |                             | November 3, 2023     | February 2, 2024   | May 3, 2024   |
|      |                             | December 1, 2023     | March 1, 2024      | June 7, 2024  |

IP Talk speakers will include subject matter experts discussing areas of Infection Prevention based on YOUR feedback. Current topics that are being planned include vaccines, outbreak management, enhanced barrier precautions and more!

HOW

WHO

APevolve

IP Talk Monthly sessions will be held virtually on ZOOM. A registration page will be made available and sent after every IP Office Hour to receive the calendar invite. Additionally, a reminder will be sent a week prior.

#### LTC RISE Infection Prevention Office Hour Registration (hapevolve.com)

## 12 Week IP Educational Offering: Introducing "12 Week IP Geek"



- We are currently pursuing CEUs for this course offering!
- "Back to Basics" IP Educational Topics aimed at supporting IP resiliency and building a network of peers
  - 6 Didactic Sessions ( 2 per month)
  - 3 Coaching/Networking Calls (1 per month)
  - Fun, laid back environment to learn, discuss and share ideas!
- Educational offering will be repeated in 3 cohorts throughout the year
  - Cohort 1- Sept-Nov (12 facility spots available) COHORT IN SESSION
  - Cohort 2- Jan-Mar (12 facility spots available) REGISTRATION FULL
  - Cohort 3- Apr-Jun (12 facility spots available) ENROLLING NOW!
- Enroll for COHORT 3 here : <u>LTC Rise IP Course Registration Link</u>

## **Peer-2-Peer Network (P2P Net)** Facilitated by Medical Reserve Corps

As part of the Penn State LTC RISE program, the South Central PA Medical Reserve Corps is offering free training in-house at your facility. MRC can come on weekdays and weekends to complete this important program for your leadership and staffing teams. Each session lasts for about an hour and can be taught several times a day to capture all shifts. Training is offered on a first come, first served basis.

Psychological First Aid (PFA) is an evidence-informed approach that is built on the concept of human resilience. PFA aims to reduce stress symptoms and assist in a healthy recovery following a traumatic event, natural disaster, public health emergency, or even a personal crisis. PFA addresses basic needs and reduces psychological distress by providing a caring comforting presence, and education on common stress reactions. It empowers the individual by supporting strengths and encouraging existing coping skills and also provides connections to natural support networks.

Follow this link to find a time between now and March 2024. <u>https://calendly.com/scpamrc/psychological-first-aid</u> (Weekends upon request)

Other questions? Contact Kim Lee Kenawell, MSFS, AWMA<sup>®</sup>, CDFA<sup>®</sup>, CRPC<sup>®</sup> <u>kkenawell@ehsf.org</u> or 717-319-5110



Getting rid of any older, gently-used furniture or décor from your facility (or even your home)?

Consider donating to Project ALPHA's upcoming Antique, Vintage, Art & Quilt Auction

The proceeds from this auction will help Project ALPHA provide needed training and resources to small, low-income Personal Care Homes in Pennsylvania

## Learn more about Project ALPHA on their FB page!





## In less than 10 minutes, complete the LTC RISE FAST Form The Facility Access Survey Tool



Created by your Long-Term Care RISE partners in the South Central PA region, this tool will help us gather information from multiple points-of-contact at your facility in order to quickly share resources, training, incentives and MORE to you for easy connections!

**Click here to complete the form today!**